

ARKANSAS DEPARTMENT OF HEALTH

Renee Mallory, RN, BSN Secretary of Health

Jennifer Dillaha, MD Director

Viral Respiratory Diseases Weekly Report 2024-2025

Week Ending Saturday 03/01/2025

Mike Cima, PhD State Epidemiologist

Austin Porter III, DrPH, MPH
Deputy Chief Science Officer
Deputy State Epidemiologist

Prepared by:

Haytham Safi, MD, MPH

Epidemiology Supervisor Influenza Surveillance Coordinator <u>Haytham.Safi@Arkansas.gov</u> 501-661-2920

Reviewed by:

Lori Simmons, MSBranch Chief, Epidemiology

The Arkansas Department of Health (ADH) produces a Weekly Viral Respiratory Diseases Report for clinicians. The report provides information on Influenza, COVID-19 and Respiratory Syncytial Virus (RSV) activity in the state. The report also compares activities in Arkansas to the U.S. ADH receives reports of only a fraction of COVID-19 cases and flu cases since it only requires reports of flu hospitalizations, deaths, and outbreaks. RSV is not a reportable disease in Arkansas. Therefore, it is important to understand that the information in the weekly update is representative of the timing and location of activity, but it does not reflect the overall disease burden. It is presumed that there are many more people actually affected than the report shows. Clinicians and policymakers may find the report helpful in terms of communicating to colleagues and patients about the current status of viral respiratory diseases in the state and nationwide.

Report Key Points for Week 9:

- Arkansas reported "Moderate" or 7 out of 13 for the Influenza-Like-Illness (ILI) activity level indicator determined by data reported to ILINet.
- Hospital Emergency Department visits reported through Syndromic Surveillance were at 6.12% for Influenza-Like-Illness (ILI), 1.76% for COVID-Like-Illness (CLI), and 0.36% for Respiratory Syncytial Virus (RSV).
- Outpatient visits for ILI reported through ILINet from the Sentinel Providers were at 3.72%.
- Arkansas Children's Hospitals and associated clinic locations in central and northwest Arkansas report Flu A, H3 test positivity at 6%; Flu A, H1 2009 is currently at 7%; and RSV test positivity is below 10%.
- The average school absenteeism rate last week was 6.50% among public schools.
- Arkansas reported 107 influenza-related deaths this season including one pediatric death, 78.5% of them were not vaccinated.
- Nationally, CDC estimates that there have been at least 37 million illnesses, 480,000 hospitalizations, and 21,000 deaths from flu so far this season.
- Arkansas reported 11 COVID-19-related deaths this week. There was a total of 532 COVID-19-related deaths in 2024. Since January 1, 2025 there have been 85 COVID-19-related deaths. The weekly deaths reflect week reported, not date of death.
- This flu season, 44 influenza outbreaks have been reported from nursing homes or other congregate setting institutions.
- Nationally, the proportion of deaths reported to the National Center for Health Statistics that were attributed to pneumonia, influenza and COVID-19 (PIC) was above the epidemic threshold this week.

You can report flu year-round and view the Viral Respiratory Disease Weekly Report during the influenza season at: http://www.healthy.arkansas.gov/programs-services/topics/influenza. You can also access the reporting website directly at: https://FluReport.ADH.Arkansas.gov.

For additional national and international influenza and other respiratory diseases surveillance information:

World Health Organization (WHO): https://www.who.int/tools/flunet

CDC - Seasonal influenza (Flu) - Weekly Report: https://www.cdc.gov/fluview/index.html

Other respiratory viruses: visit the national respiratory and enteric virus surveillance system (NREVSS):

https://www.cdc.gov/surveillance/nrevss/index.html

2024-2025 Viral Respiratory Diseases Weekly Report (Week 9: 02/23/2025 – 03/01/2025)

Deaths Reported for Week 9*

- * Deaths reflect week reported not date of death.
 - Deaths from all causes: 900
 - Deaths due to Pneumonia: 83
 - Deaths due to Flu: 20
 - COVID-19 Related Deaths: 11† †Including deaths that occurred in 2024 and 2025

Cumulative Deaths

- Total Flu deaths since 09/29/24: 107
- Total COVID deaths in 2024: 532
- Total COVID deaths since 01/01/25: 85

New Hospital Admissions Reports

- Flu Admissions: 02/23/25 03/01/25: 146
- Flu Admissions Prior to 02/23/25
 - Reported this Week: 86
- COVID Week ending 03/01/2025: 46

School Absenteeism*

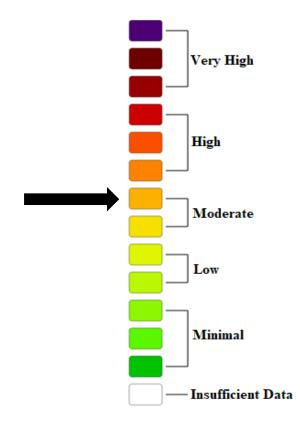
* Average daily absenteeism for all public schools during this reporting week.

Week Ending: 03/01/2025

- Percent Absent: 6.50

- Previous Week: 12.77

Weekly Arkansas ILI Intensity Level Reported by Sentinel Providers



Lab Confirmed Influenza Cases

Reported flu cases reflect only a portion of the actual numbers of flu cases in the state.

Tests	Week 9	Cumulative Cases Since 09/29/2024
Flu A+	624	13,723
Flu B+	39	1,025
Flu A and B	4	143
Flu B/Victoria	0	0
Flu B/ Yamagata	0	0
Flu A, H1N1+	11	307
Flu A, H3+	12	270
Unsubtypeable	0	0
Total	690	15,468

Influenza Reported Hospitalization and Death Cumulative Cases Since 09/29/2024

Age Groups	Hospitalized	Deaths
0-4 yr.	116	0
5-17 yr.	92	3
18-24 yr.	43	0
25-44 yr.	213	3
45-64 yr.	719	23
>= 65 yr.	1,441	78
Unknown	0	0
Total	2,624	107

ER Visits (Syndromic Surveillance)

Week Ending: 03/01/2025:

Total (% of Visits)

- Total ER Visits: 13,574

– Visits with ILI: 831 (6.12%)

– Visits with CLI: 239 (1.76%)

– Visits with RSV: 49 (0.36%)

Previous Week:

Total (% of Visits)

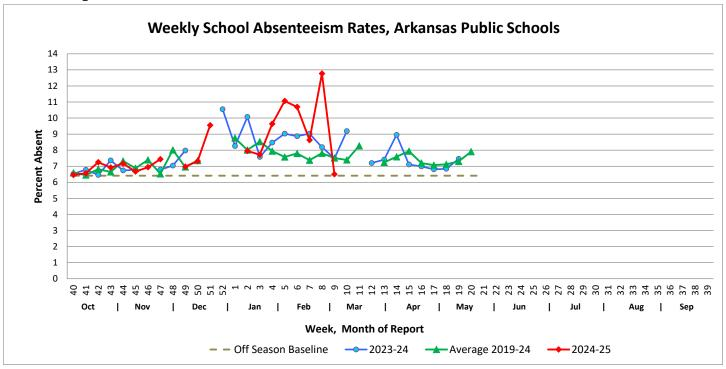
- Total ER Visits: 10,864

– Visits with ILI: 911 (8.39%)

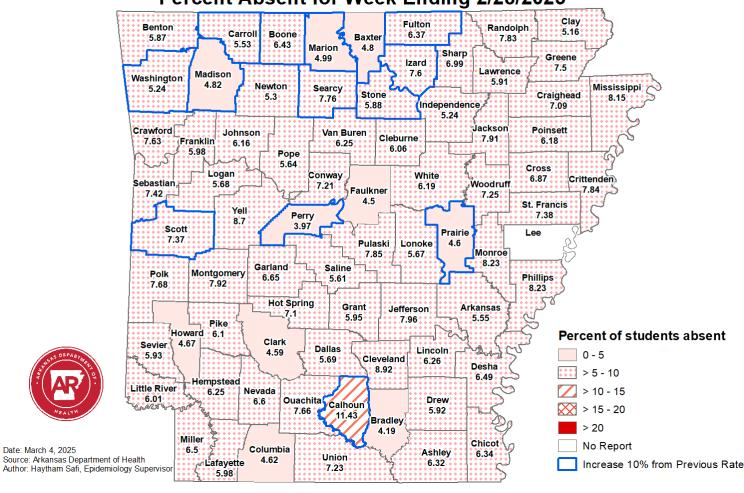
- Visits with CLI: 266 (2.45%)

- Visits with CLI. 200 (2.45%)
- Visits with RSV: 51 (0.47%)

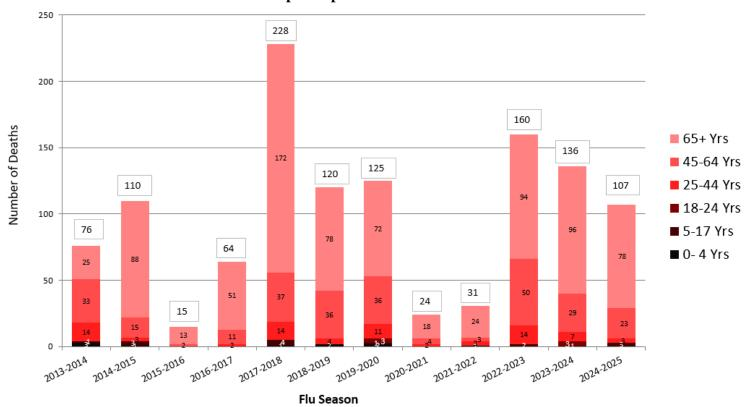
School Report



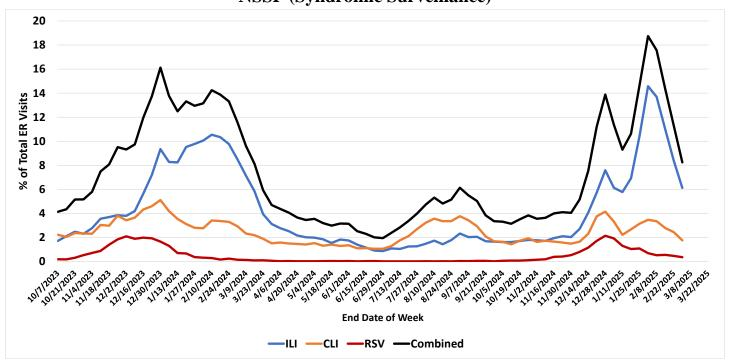
School Absenteeism Rate per County, Arkansas 2024-2025 Percent Absent for Week Ending 2/28/2025



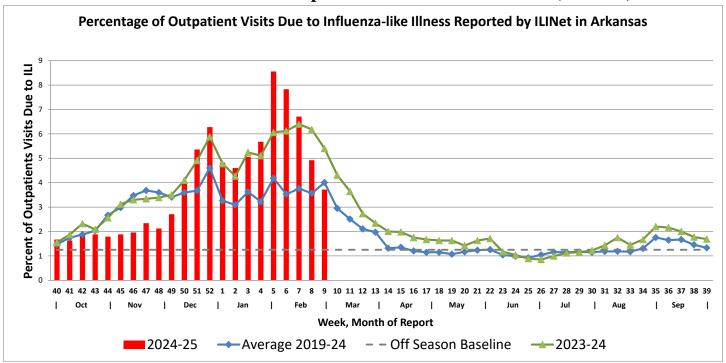
Influenza Mortality by Age Group, Arkansas 2013-2025 (Provisional) Report Updated: 03/05/2025



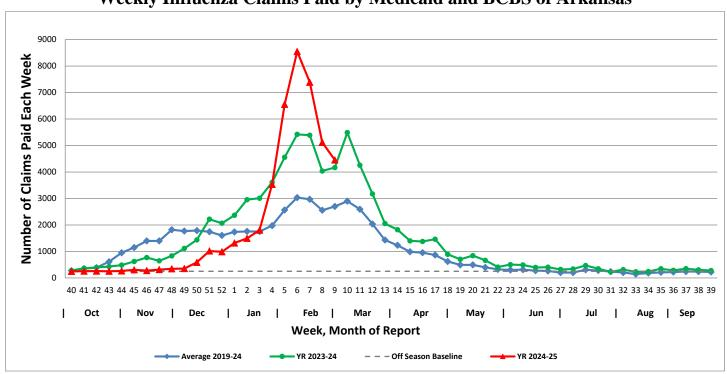
Emergency Department Visits for ILI, CLI and RSV, Arkansas Data Downloaded from NSSP (Syndromic Surveillance)



Arkansas Subset of US Outpatient Influenza Surveillance (ILINET)

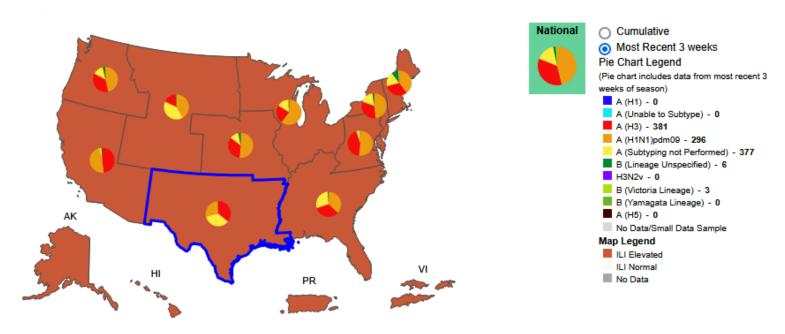


Weekly Influenza Claims Paid by Medicaid and BCBS of Arkansas



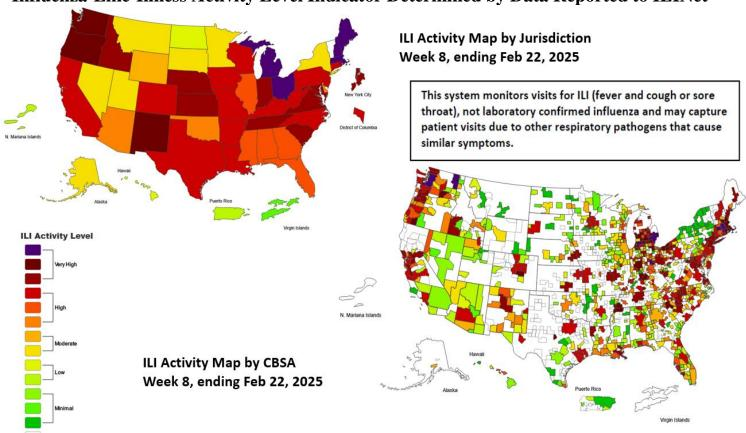
Influenza Positive Tests Reported to CDC and ILI Activity, by HHS Region Public Health Labs, Week Ending Feb 22, 2025

Values in legend are for the highlighted HHS region (Region 6) for the most recent 3 weeks.



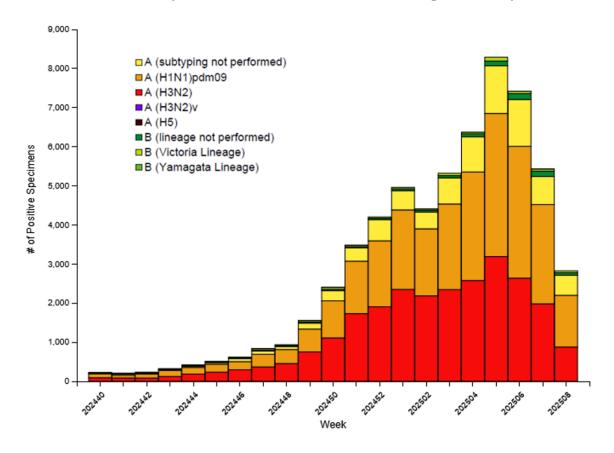
Data Source: CDC, ILINet

Influenza-Like-Illness Activity Level Indicator Determined by Data Reported to ILINet

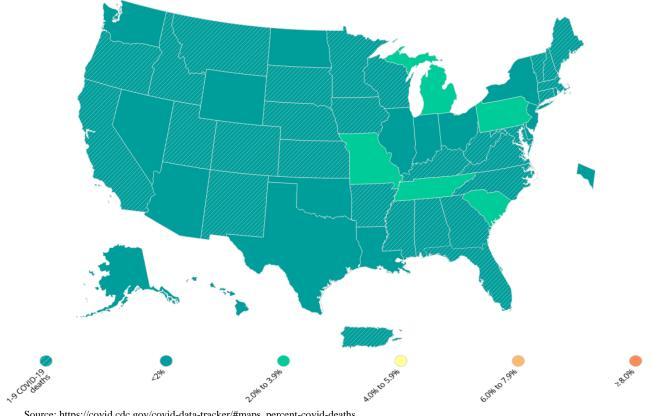


Data Source: CDC, ILINet

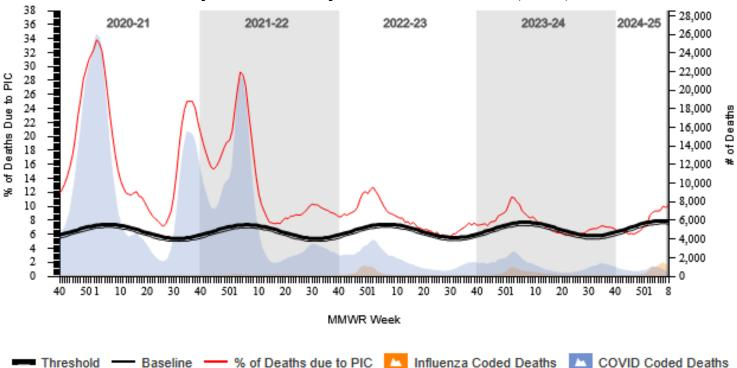
Influenza Positive Tests Reported to CDC by U.S. Public Health Laboratories, National Summary, 2024-2025 Season, week ending February 22, 2025



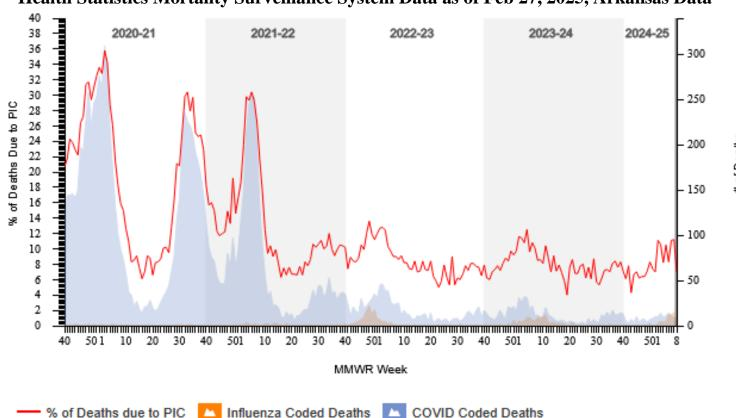
Percentage of Provisional Deaths Due to COVID-19 in the Past Week, by State/Territory - United States



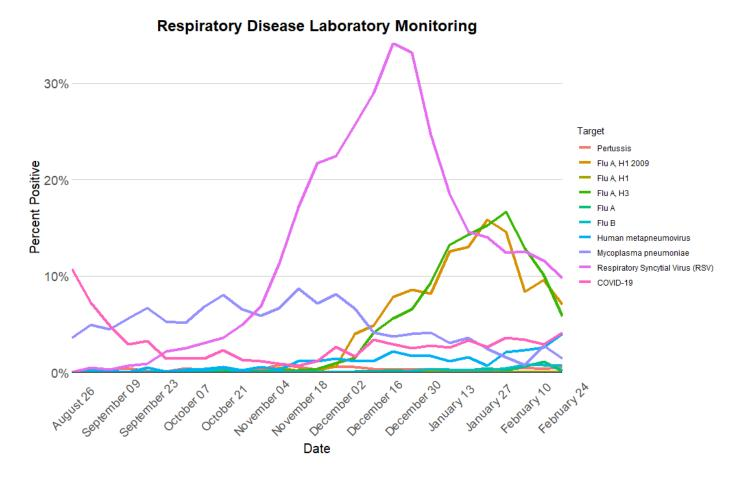
Pneumonia, Influenza and COVID-19 (PIC) Mortality from the National Center for Health Statistics Mortality Surveillance System Data as of Feb 27, 2025, National Data



Pneumonia, Influenza and COVID-19 (PIC) Mortality from the National Center for Health Statistics Mortality Surveillance System Data as of Feb 27, 2025, Arkansas Data



Respiratory Diseases Trend in Children seen at Arkansas Children's Hospitals



The figure above shows the trends over time in percent positivity for certain respiratory diseases in children seen at Arkansas Children's Hospital located in Little Rock and Arkansas Children's Northwest in Springdale as well as the Arkansas Children's clinics located around the state. Percent positivity is defined as the total number of positive tests for a particular respiratory disease divided by the total number of tests done for that same disease multiplied by 100. The figure shows that positivity for RSV increased sharply in October and is currently trending down to below 10%. Influenza is currently trending down, Flu A, H3 currently is at 6%, Flu A, H1 2009 is at below 7%. Mycoplasma pneumoniae, COVID, Pertussis and Human metapneumovirus vary in their test positivity, but all are still below 5%.